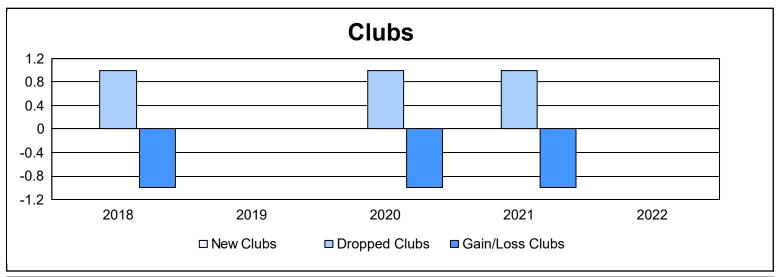
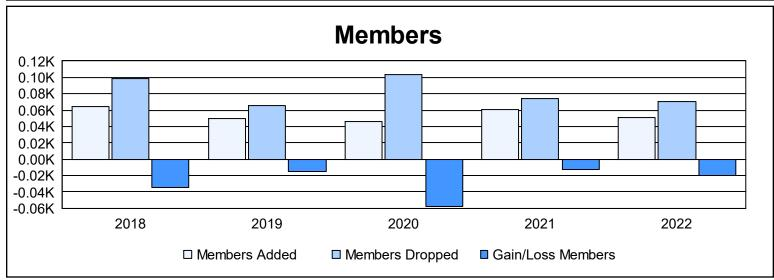
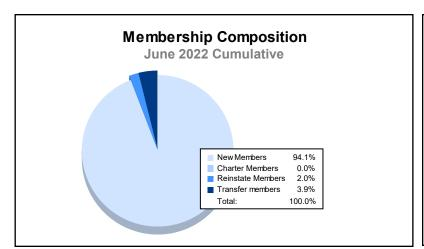
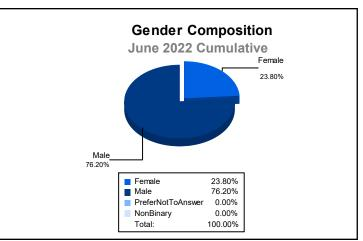
District 38 O As of June 2022 Cumulative

Year	New Clubs	Dropped Clubs	Gain/ Loss Clubs	New Members	Charter Members	Reinstate Members	Transfer Members	Total Member Added	Total Members Dropped	Gain/ Loss Members
2017-2018	0	1	-1	58	0	3	3	64	98	-34
2018-2019	0	0	0	46	0	2	2	50	65	-15
2019-2020	0	1	-1	39	0	7	0	46	104	-58
2020-2021	0	1	-1	58	0	1	2	61	74	-13
2021-2022	0	0	0	48	0	1	2	51	71	-20
Average	0	1	-1	50	0	3	2	54	82	-28









MBR0065 Page 2 of 2 9/12/2022 2:34:42PM